# Computational Performance for UWSN Protocol in Mobile Sink Data Transmission

<sup>1</sup>Shyni M.V, <sup>2</sup>Dr.A.C.Subhajini, <sup>3</sup>J.P.Jayan <sup>1</sup>M.Phil Computer Science, <sup>2,3</sup>Assistant Professor Noorul Islam University, Thuckalay, Kumaracoil

## Abstract

Remote sensor systems (WSNs) comprise of number of sensor hubs and sinks that are conveyed to perform observing assignment in required territory. Correspondence with the assistance of submerged remote sensor systems (UWSNs) is a rising and promising framework, which has extensive variety of uses like catastrophe avoidance, safeguard, oil and mineral extractions and route. UWSN are utilized as a part of systems administration to gather information from sensor hubs specifically to adjust the vitality utilization of hubs in the system. UWSNs are troublesome in light of restricted battery vitality of sensor hubs. In this paper, a vitality productive directing convention is proposed to adjust the heap between hubs in UWSNs. MEES utilizes two portable sinks for most extreme system scope. Both portable sinks take after straight predefine ways to gather information from senor hubs specifically which expands the system throughput and drag out the system lifetime. Reenactment comes about approve that our propose plot outflanks the looked at plans (SEEC, BEEC) as far as system lifetime, throughput, and vitality utilization.

## Keywords

Underwater Wireless Sensor Networks, Mobile sink, Network lifetime, Throughput.

## I. INTRODUCTION

Submerged remote sensor systems (UWSNs) are getting significance nowadays because of requesting maritime applications. UWSNs are for the most part utilized as a part of oceanic investigations, amphibian condition observing, sea-going contamination checking, submerged and seaside reconnaissance for guard procedures, mineral extraction, and so on [2– 4]. Ordinary UWSN design comprises of sink(s) and sensor hubs sent submerged to assemble valuable data. Sensor hubs send the

data to sink(s) through a characterized directing component [1]. The submerged remote sensor organizing is a testing assignment in brutal submerged condition. Likewise, organization of sensor hubs in a profound sea is very troublesome than sending of sensor hubs over the earth surface. senor hubs is conveyed within constrained battery control in UWSNs. It is exceptionally hard to revive the sensor hubs, when they are inadequate with regards to battery control in profound seas. In this manner, the vast majority of the UWSNs steering conventions has propose relating vitality effectiveness of sensor hubs in UWSNs.

Radio signs isn't functioned admirably in submerged systems. In view of the weight and different viewpoints radio waves isn't travel long separation so acoustic signs are utilized as a part of submerged condition. However acoustic signs has a few impedes low data transfer capacity, top of the line to end defer and high piece blunder. Submerged channel is influenced by numerous antagonistic components, for example, multi-way impact, commotion and way misfortune

Hubs are outfitted with aural modem, constrained cradle storage then vitality. Hubs afterward arrangement are not rechargeable then replaceable, thus we should adjust the heap on the hub. Sink are outfitted by equally audio then wireless modems. Sink gather information from nodes through using audio signals then convey the composed statistics to the base position by using wireless signals. Here dual types of sinks, static sink then mobile sink. Static sink are located at the external of water node can direct documents to the sink through multi-hoping, gathering and straight mode. Though in case of mobile sink can go across all the network plus gather data from node straight

There are various directing conventions is purposed towards adjust the vitality utilization then improve quantity of the system. In [5], the creators utilize bunching also multi-jumping strategy to expand the lifetime of the system. System is isolated into meager and thick areas anywhere jumbling and multibouncing is utilized as a part of thick locales and two portable sinks are utilized to assemble information in inadequate districts. In any case, this plan drag out system lifetime at the price of little throughput. To adjust the heap between hubs in the system, in [6], creators utilize versatile sink and bunching. In this method, bunch heads (CHs) are chosen based on lingering vitality which is utilized to gather information from hubs locally where versatile sink straightforwardly accumulate information frame CH plus send it to base station. This plan accomplishes better strength period and reduction vitality utilization at the cost of low throughput. In [7], the creators think about flag-bearer hubs and versatile sink towards diminish utilization of vitality in the system. It expands the system throughput plus draw out system lifetime at the cost of end to-end delay.

In this work, we propose portable vitality productive square directing convention (MEES) to adjust vitality utilization of hubs in the system. Two versatile sinks are conveyed at the most remote separation from each other. With a specific end goal to cover the most extreme system field, mutually versatile sinks change straightly on the predefine way round way. Sensors hubs convey information specifically to the versatile sink at whatever point it comes in its transmission run. Because of this instrument, we accomplish adjusted transmission from hubs which expands organize throughput, arrange soundness period, and limit vitality utilization of the system.

## **II. RELATED WORKS**

Submerged remote sensor systems (UWSNs) is troublesome on account of constrained battery vitality of sensor hubs. Low data transfer capacity and vitality utilization are real issues in UWSNs. Numerous steering conventions are proposed with respect to vitality proficiency in submerged remote sensor systems (UWSNs). The current vitality effective steering conventions are examined in this segment.

In [8], creators introduced vitality proficient profundity base directing convention for UWSNs (EEDBR). DBR has most extreme vitality utilization than EEDBR in light of the choice of greatest number of information forwarder hubs. Vitality utilization of DBR then EEDBR increments wherever hubs organization is thick in the system. In EEDBR, squat profundity plus high remaining vitality sensor hubs are chosen as information forwarder which limits hubs to forward excess information parcels. Because of great load on high remaining vitality hubs the system period forcefully diminishes and furthermore non-uniform load on high leftover vitality hubs makes arrange shaky. DBR indicates greatest throughput than EEDBR in light of the fact that forwarder hubs send information parcels repetitively and take after different ways to reach sink(s).

In [5], creators introduced sparsity-mindful vitality effective bunching steering convention (SEEC) to adjust the vitality utilization. Districts are isolated into thick and inadequate locales based on hubs. Bunching is performed in thick districts and two versatile sinks are utilized as a part of inadequate areas to gather information specifically from sensor hubs. This convention isn't fitting for information touchy condition. Throughput is traded off for accomplishing better system lifetime. In [9], creators exhibited weighting profundity and sending region division profundity based directing convention (WDFAD-DBR). In this plan next sending hubs is chosen on the bases of weighting whole of the profundity contrast of two bounce. Along these lines likelihood of the void gaps is diminish, besides the instrument of sending zone division and neighbor expectation are intended to decrease the vitality utilization caused by copied parcel and we should examinations channel content regarding conveyance proportion, vitality utilization and normal end to end delay.

In [10], creators displayed information gathering strategy in light of the portability of the sink. These strategies deliberate the information misfortune in remote sensor organizes. In this plan they think about the grouping strategy also portability of sink to forward the assemble information towards the sink. By doing this, limit the information harm of every sensor hub.

In [11], creators purposed the information broadcast conspires. In which main discover the gathering ignoble area on the bases of limitation data of sensor hub and development data of portable sink. Ace hub is chosen from the district which distinguished through the plan. Ace hub can send data info to the sink specifically. Evidence is comprise of course way. Operator hub idea is additionally use in which remaining vitality of ace hub is low then they select their neighbor hub (specialist hub) to transmit information to the sink

In [12], creators presented versatile sink and messenger hub to decrease the utilization of vitality. Both versatile sink and messenger hub are transfer also halt at particular period for information gathering. Dispatch hub gathers information and sends it to the portable sink. By the versatility of the both portable sink and messenger hub vitality utilization of system is lessen and throughput is increments.

In [13], creators purposed a vector-based sending steering convention (VBF). This convention is location founded steering convention in which hubs near the vector, source and goal will forward the information to the sink. VBF likewise embrace restricted and appropriated self-adjustment calculation this enables hub to weight the advantage of the parcel with the goal that diminish the vitality utilization by dispose of the low weight advantage bundle.

## **III. NETWORK MODEL**

Senor hubs are conveyed haphazardly in the square system field. Lingering vitality of every hub is tried before transmission if the hub has leftover vitality is more prominent than transmission vitality. Hubs check versatile sink in its transmission run. Information streams when portable sink come in transmission scope of hub as appeared in Fig.1

Hubs are furnished with audio modem, constrained support recollection and vitality. Hubs afterward

sending are not rechargeable and replaceable, so we should adjust the heap on the hub. Sink is outfitted with together acoustic and wireless modems. Sink gather information after hubs through utilizing also audio flags and transmit the gathered information to the base station by utilizing radio signs. Here double kinds of sinks, static sink and portable sink. Static sink are put at the external of liquid hubs can send information towards the sink over multi-trusting, bunching and coordinate modes. This parameter assumes a vital part as the connection between the hubs changes progressively in the UWSN.

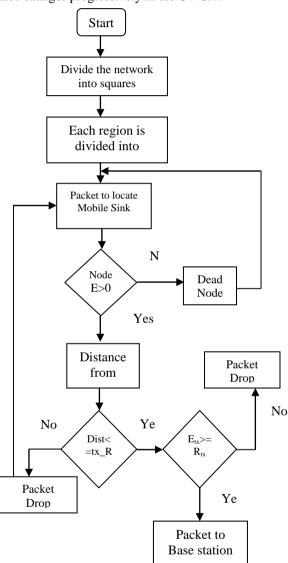


Fig.1. System flow diagram

In MEES, towards refuge the most extreme zone of the system isolates the field in to little parts (locales). Both versatile sink moves straightly clockwise way towards refuge the most extreme region of the system. Senor hubs specifically convey information to portable sink at whatever point it comes in their transmission extend. MEES consider straight versatility of sink to cover the most extreme zone of the system field. Both portable sinks take after straight predefine ways to gather information from senor hubs specifically which expands the system throughput and drag out the system lifetime. Occasional versatility of sinks adjust the heap between hubs which decreases the system vitality utilization.

## IV. PROPOSED WORK

In proposed work, reflect the square area and separation it into ten sub-square districts then eight parts in every circle. Hubs are conveyed haphazardly in the square field and two portable sinks are sent at first and 6th area. At first MS1 is available at division one and MS2 is available at area five. The two sinks are move clockwise for coordinate correspondence from hubs. Hubs can send details to the relating sink at whatever point a sinks came into their transmission run. Transmission scope of hubs is characterized and some other parameter is examined in additionally segments. In our motivation conspire works in twofolds: First transmission hubs decide the situation of portable sinks. At the point when hubs get the situation of portable sinks, they check whether the separate sink in transmission run. Besides when hubs discover that sink in their range at that point transmit information specifically towards the sink

### A) Network configuration

Senor hubs are sent arbitrarily in the square system field. For most extreme scope of the system is partitioned into ten square districts and every locale is additionally separated into eight subregions. At first all hubs have constant vitality and two versatile sink are conveyed in the system at predefine area to assemble information from sensor hubs of the system. Keeping in mind the end goal to cover the most extreme territory of the system Mobile sink1 covers the principal half zone of the system while Mobile sink2 covers the other half region of the system

## **B)** Network initialization

Irregular arrangement of hubs in the system field and portable sinks at first conveyed in the square system field. Portable sinks is accessible in separate subareas to gather information from the hubs in their region. At the point when versatile sinks change their position, hubs communicate hi parcel to identify the situation of portable sink and transmit the information to close portable sink which lies in their transmission extend. Versatile sink sends ACK to hub about its area. Hubs transmit information to sink at whatever point versatile sink come in its transmission extend

### C) Sink mobility

After course setup stage two portable sinks sent in organize field at more distant separation from each other Both versatile sink moves straightly clockwise way, to boost the scope of hubs in the system. Versatile sinks move sub regions astute to assemble information from hubs specifically. Sensor hub transmit information bundle to sink if come in transmission scope of it. This procedure proceeds till arrange lifetime.

#### D) Data transmission

Lingering vitality of every hub is tried before transmission if the hub has remaining vitality is more prominent than transmission vitality Re – vitality > ET X then qualified to transmit information to versatile sink. Hubs check portable sink in its transmission extend as per Condition, transmit information to versatile sink. At whatever point transmission run is more prominent than separate amongst hub and sink T x – go > remove. Information streams when portable sink come in transmission scope of hub

#### **V. PERFORMANCE EVALUATION**

In this project, assess our simulation comes about by contrasting and BEEC and SEEC conventions. In SEEC, organize vitality utilization is high and throughput is low while in BEEC parcel drop proportion is high because of numerous hubs in the system are un-detected. simulation parameter is recorded in Table I.

Parameter	Values
Nodes	30-100
Sinks	2
Network area	1000m X 1000m
Region area	100m X 100m
Transmission range	65m
Node energy	5joule

Table I: Simulation parameters

In this project, consider square system field, measurements of the system are 1000m×1000m. Number of hubs and sinks are 30 and 2 where transmission extend in this situation is 65m. Transmission energy of the hub is 2.0W and beginning vitality of the hub is 5J.

## A) Network throughput

SEEC utilizes grouping then multi-jumping procedures for thick areas. CH accumulates information bundle frame neighbors, make composite information parcel and pass to the source station. While in BEEC two versatile sink change in round way towards gather information specifically where sensor hubs. Because of a similar round versatility expands the sparsity of the system which decreases the system throughput with the progression of time. In this manner, MEES provide straight portability sink towards handle these issue. Both portable sink moves clockwise way towards guarantee greatest scope of hubs in the system comes about large system throughput as shown in Fig.2

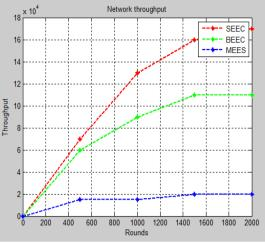
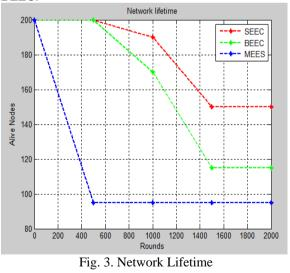


Fig. 2. Network Throughput

### **B)** Network Lifetime

MEES indicates best system duration from SEEC and BEEC. In SEEC multi-bouncing is utilized by hubs close to the movable sink it is situated at the water. Due to multi-bouncing and bunching system vitality utilization is awkwardness so it impacts the system lifetime. BEEC, two portable sink move round to specifically assemble information from hubs. Because of roundabout versatility stack is imbalanced between hubs in extend coming about system lifetime decrease. Along these lines, MEES propose direct versatility of the two sinks to adjust the heap between hubs, boost the scope of system, and modify the network. Fig.3 shows that MEES contains more number of alive nodes as compare to SEEC and BEEC.



## C) Stability and instability periods

Fig. shows that our proposed plot MEES are steady then SEEC plus BEEC. SEEC utilize multibouncing amongst CHs plus sensor hubs lie close to the static sink. Due to multi-bouncing burden among the hubs is imbalanced, so hubs close to the sink kick the bucket rapidly. In BEEC, two versatile sink moves in straight predefine way to gather information from sensor hubs straightforwardly. Because of this roundabout portability, parcel drop proportion builds which influences the dependability time of the system. Along these lines, MEES consider direct portability of sinks to boost the scope of hubs in the system. System vitality utilization is adjusted which improve the security and flimsiness times of system.

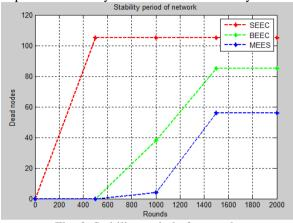


Fig. 3. Stability period of network

#### VI. CONCLUSION

In this project, a vitality effective directing convention is proposed to adjust the heap between hubs in UWSNs. MEES utilizes two versatile sinks for greatest system scope. Both versatile sinks take after straight ways towards gather information from senor hubs straightforwardly which builds the system throughput then out the system lifetime. Occasional portability of sinks adjust the heap between hubs which lessens the system vitality utilization. Broad reenactment comes about demonstrate that our plan is vitality proficient. MEES outflanks BEEC and SEEC as far as adjust vitality utilization, arrange lifetime, and system throughput at the cost of end-to-end delay.

#### V11. REFERENCES

- [1] Javaid, N., Jafri, M.R., Khan, Z.A., Qasim, U., Alghamdi, T.A. and Ali, M.iAMCTD: Improved adaptive mobility of courier nodes in thresholdoptimized dbr protocol for underwater wireless sensor networks. International Journal of Distributed Sensor Networks, 2014.
- [2] [2] Ian F. Akyildiz, Pompili Dario, Melodia Tommaso.Underwater acoustic sensor networks: research challenges Ad Hoc Networks, 2005.
- [3] [3] Ian F. Akyildiz, Pompili Dario, Melodia Tommaso.Stateof-the-art in protocol research for underwater acoustic sensor networks Proceedings of the 1st ACM International Workshop on Underwater Networks, ACM, 2006.
- [4] [4] Jim Partan, Jim Kurose, Neil Levine Brian. A survey of practical issues in underwater networks. ACM SIGMOBILE Mobile Comput. Commun. Rev. 11, 2007.
- [5] [5] Azam, I., Majid, A., Ahmad, I., Shakeel, U., Maqsood, H., Khan, Z.A., Qasim, U. and Javaid, N., 2016, March. "SEEC: Sparsity-aware energy efficient clustering protocol for underwater wireless sensor networks". In 2016 IEEE 30th International Conference on Advanced Information Networking and Applications (AINA) (pp. 352-361). IEEE.
- [6] [6] Majid, A., Azam, I., Waheed, A., Zain-ul-Abidin, M., Hafeez, T., Khan, Z.A., Qasim, U. and Javaid, N., 2016, March. "An energy efficient and balanced energy

consumption cluster based routing protocol for underwater wireless sensor networks". In 2016 IEEE 30th International Conference on Advanced Information Networking and Applications (AINA) (pp. 324-333). IEEE.

- [7] [7] Akbar, M., Javaid, N., Khan, A.H., Imran, M., Shoaib, M. and Vasilakos, A., 2016. "Efficient Data Gathering in 3D Linear Underwater Wireless Sensor Networks Using Sink Mobility". Sensors, 16(3), p.404.
- [8] [8] Wahid A, Kim D. An energy efficient localization-free routing protocol for underwater wireless sensor networks. International journal of distributed sensor networks, 2012
- [9] [9] Yu, Haitao, Nianmin Yao, Tong Wang, Guangshun Li, Zhenguo Gao, and Guozhen Tan. "WDFAD-DBR: Weighting depth and forwarding area division DBR routing protocol for UASNs." Ad Hoc Networks 37 (2016): 256-282
- [10] [10] Park, Junho, Kyoungsoo Bok, Dongook Seong, Sanglae Kim, and Jaesoo Yoo. "A Data Gathering Method Based on a Mobile Sink for Minimizing the Data Loss in Wireless Sensor Networks." International Journal of Distributed Sensor Networks 2014 (2014).
- [11] [11] Ahmad, Awais, M. Mazhar Rathore, Anand Paul, and Bo-Wei Chen. "Data transmission scheme using mobile sink in static wireless sensor network." Journal of Sensors 2015 (2015).
- [12] [12] Akbar, Mariam, Nadeem Javaid, Ayesha Hussain Khan, Muhammad Imran, Muhammad Shoaib, and Athanasios Vasilakos. "Efficient Data Gathering in 3D Linear Underwater Wireless Sensor Networks Using Sink Mobility." Sensors 16, no. 3 (2016): 404.
- [13] [13] Xie, Peng, Jun-Hong Cui, and Li Lao. "VBF: vectorbased forwarding protocol for underwater sensor networks." In Networking 2006. Networking technologies, services, and protocols; performance of computer and communication networks; mobile and wireless communications systems, pp. 1216-1221. Springer Berlin Heidelberg, 2006.
- [14] [14] Qarabaqi, P. and Stojanovic, M., 2011, June. "Adaptive power control for underwater acoustic communications". In OCEANS 2011 IEEESpain (pp. 1-7). IEEE.
- [15] [15] Cao, J., Dou, J. and Dong, S., 2015. "Balance transmission mechanism in underwater acoustic sensor networks". International Journal of Distributed Sensor Networks, 2015, p.2.